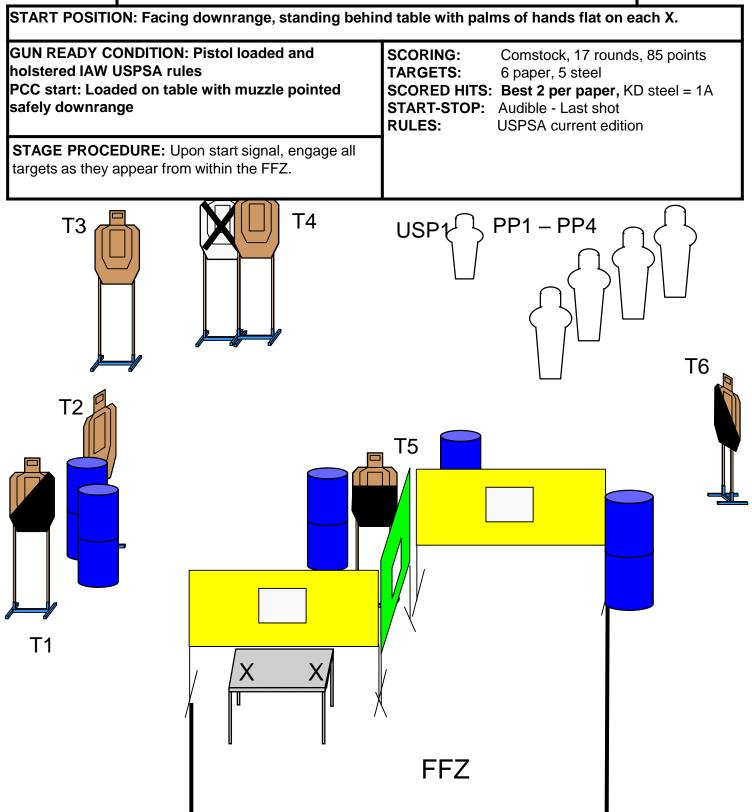


Stage 1 – House Rules II



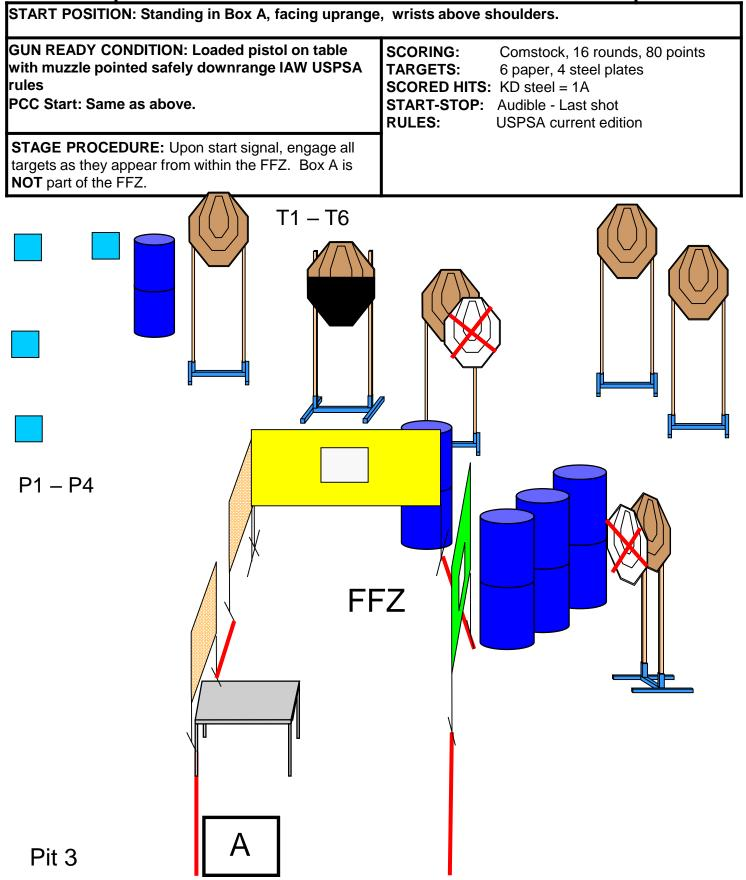


Stage 2 – Seems Simple II

START POSITION: Standing anywhere is FFZ, facing downrange, wrist s above shoulders		
GUN READY CONDITION: Pistol loaded and holstered IAW USPSA rules. PCC Start: Stock touching belt, with muzzle point safely downrange.	START-STOP: Audible - Last shot	
<b>STAGE PROCEDURE:</b> Upon start signal, engage al targets as they appear from within the FFZ.		
	FZ	
	I	

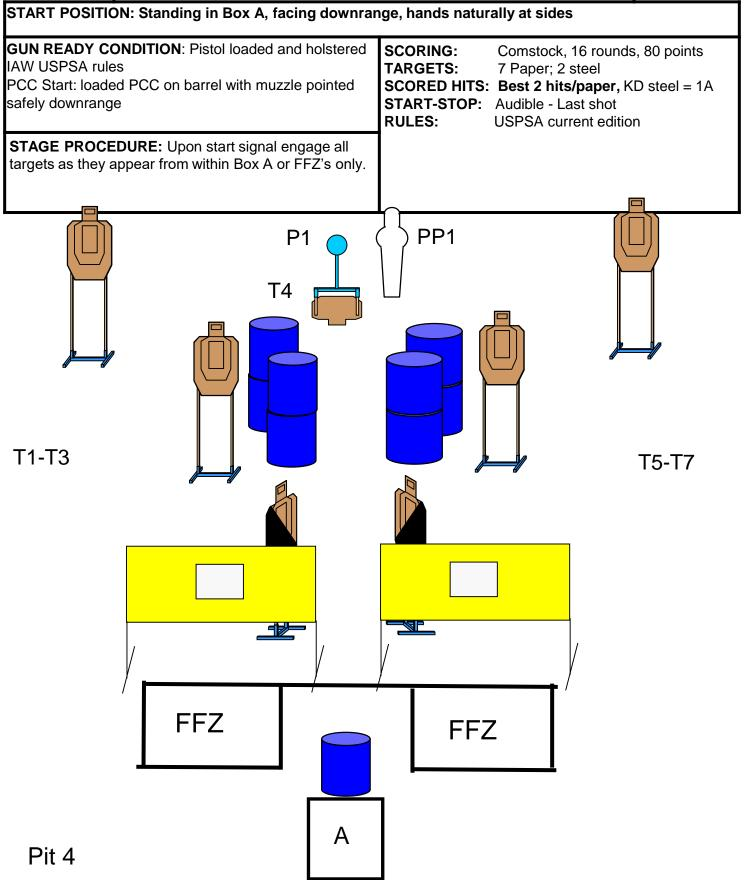


Stage 3 – Boxed In



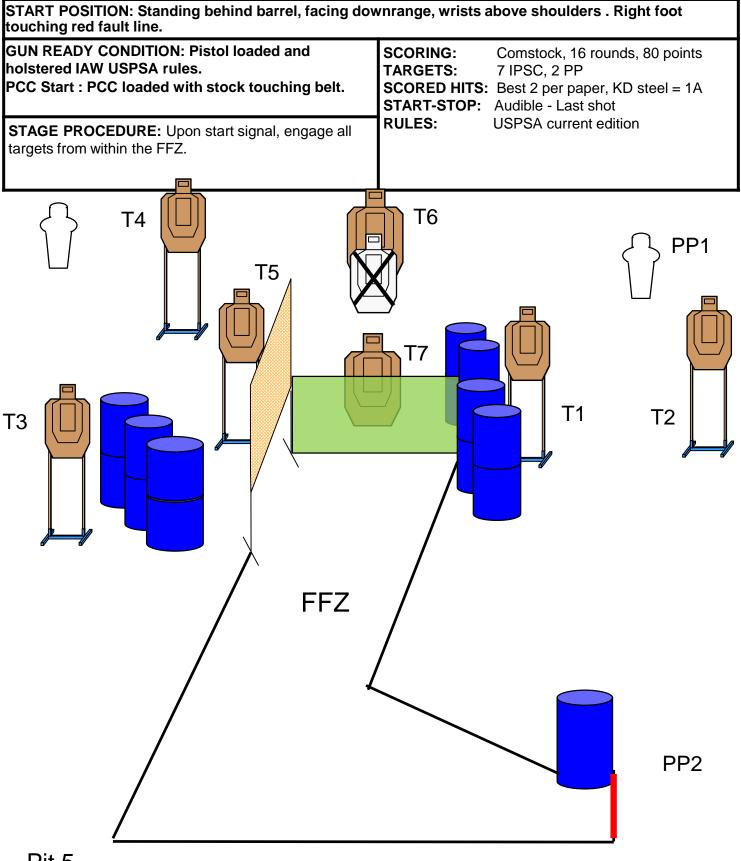


Stage 4 – Straightaway



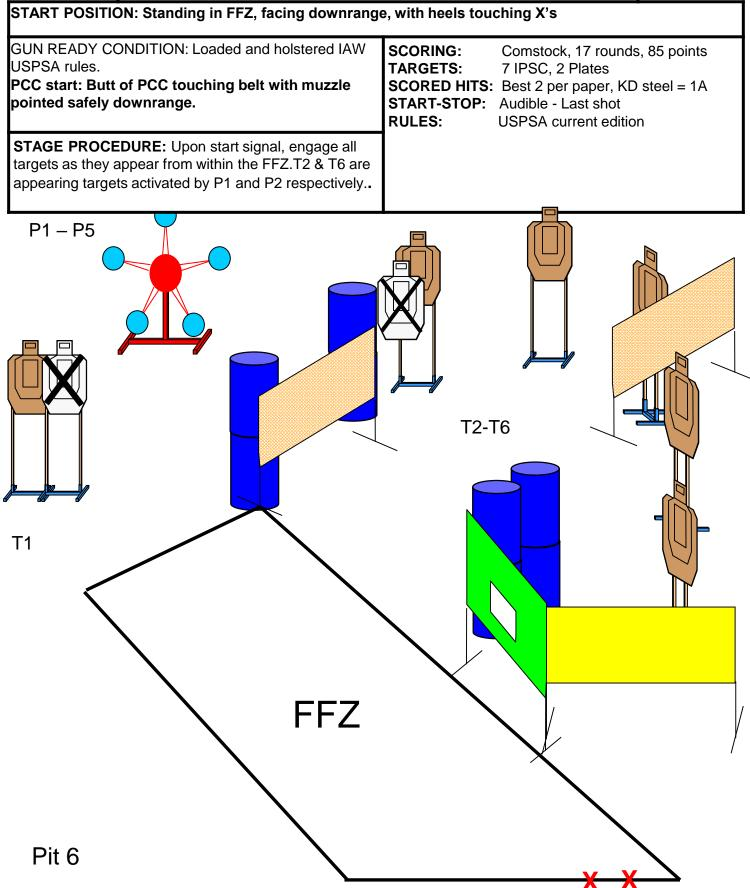


Stage 5 – Motor City II





Stage 6 – Lefty's Revenge

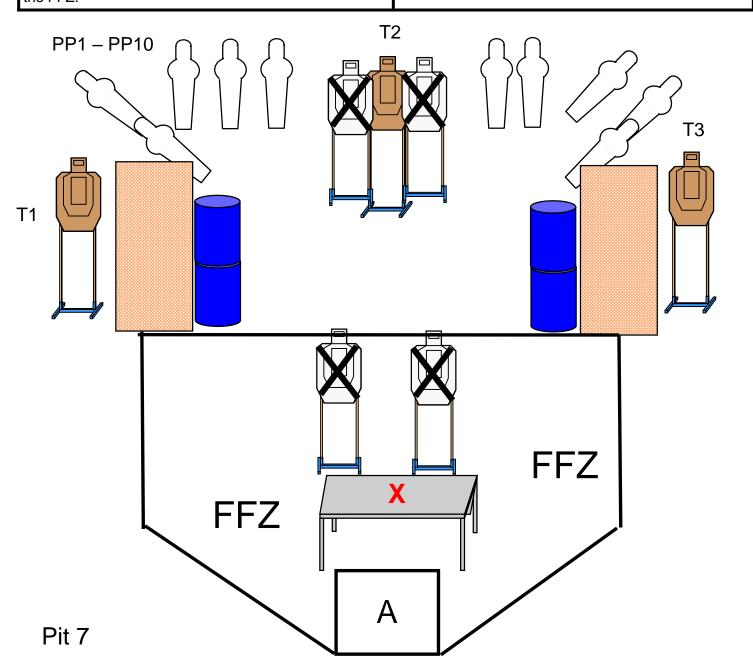




Stage 7 – Flying "V"



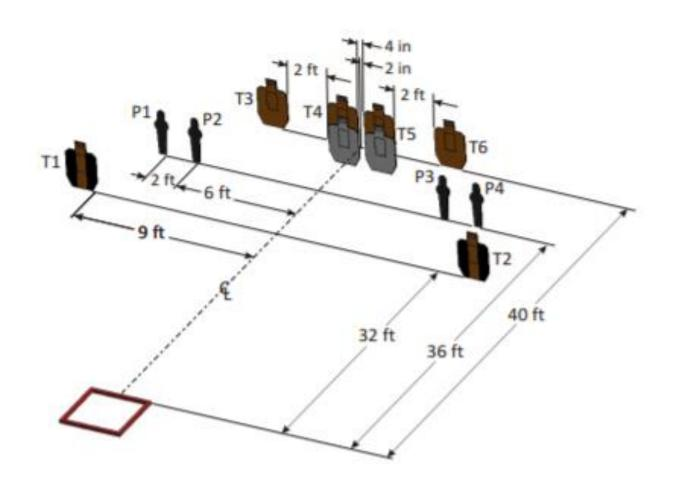
GUN READY CONDITION: Unloaded pistol and first mag on table with muzzle pointed safely downrange IAW USPSA rules. Trigger guard to be centered over "X".	START-STOP:	Comstock, 16 rounds, 80 points 7 IPSC, 1 USP, 1 Plate Best 2 per paper, KD steel = 1A Audible - Last shot
PCC: Same as above. <b>STAGE PROCEDURE:</b> Upon start signal, engage only T1-T3 from Box A. Enter FFZ' and engage remaining targets as they appear. T1-T3 may be re-engaged in the FFZ.	RULES:	USPSA current edition



## CM 18-05 No Need To Believe In Either Side

RULES: USPSA Handgun Competition Rules, current edition. Course Designer: Nationals Design Team

STAGE PROCEDURE From within box engage T1-T2 and P1-P4 or T3-T6	Scoring: Targets:	Comstock, 16 rounds, 80 points 6 USPSA Targets,
then perform a mandatory reload and engage remaining targets. Arrays may be engaged in any	Scored Hits:	4 Mini USPSA Poppers Best 2/paper, Steel must fall
order	Start - Stop:	Audible - Last Shot
	Penalties:	Per current edition of USPSA Handgun Competition Rules.





SETUP NOTES: Set targets 5 feet to top. Box is 3 feet by 3 feet. Left edge of noshoot is lined up with left edge of A-zone, top of no-shoot (not the scoring zone line) is lined up with bottom of target lettering. Targets T1 & T2 hardcover is set to both edges of A-zone.

# i 🏟

## CM 18-05 No Need To Believe In Either Side

No Need To Believe In Either Side is a 16 round, 80-point, Comstock Speed Shoot. There are 6 USPSA targets and 4 USPSA Mini poppers. The best 2 hits per paper will score and steel must fall to score.

The handgun start position is standing inside shooting area, wrists below belt with handgun loaded and holstered.

The PCC start position is standing inside shooting area, holding loaded PCC, stock on belt, and muzzle pointing downrange.

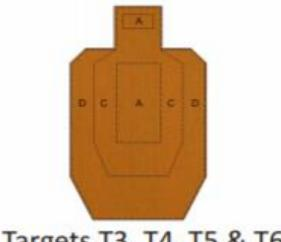
On the audible start signal from within shooting area, engage T1-T2 and P1-P4 or T3-T6, perform a mandatory reload between arrays, and engage remaining targets. You may engage arrays in any order.








## CM 18-05 No Need To Believe In Either Side



Targets T3, T4, T5 & T6



Targets T1 & T2, hardcover set to edge of A-Zone

